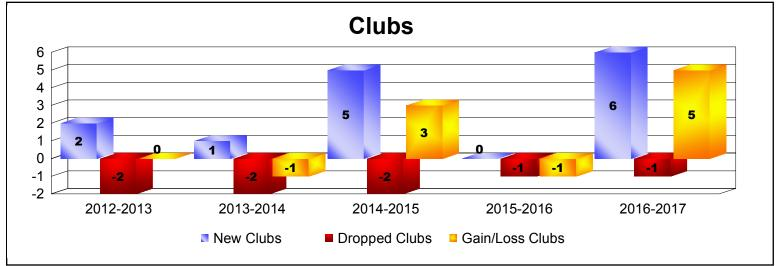
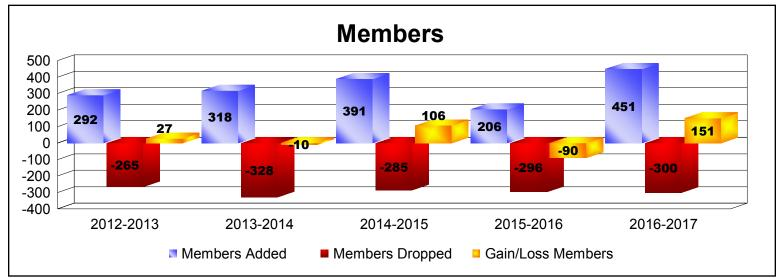
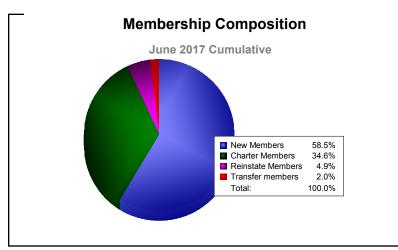
District 4 L6

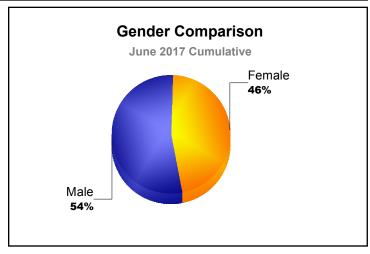
As of June 2017 Cumulative

Year	New Clubs	Dropped Clubs	Gain/ Loss Clubs	New Members	Charter Members	Reinstate Members	Transfer Members	Total Member Added	Total Members Dropped	Gain/ Loss Members
2012-2013	2	-2	0	194	72	17	9	292	-265	27
2013-2014	1	-2	-1	174	124	17	3	318	-328	-10
2014-2015	5	-2	3	201	171	11	8	391	-285	106
2015-2016	0	-1	-1	185	7	7	7	206	-296	-90
2016-2017	6	-1	5	264	156	22	9	451	-300	151
Average	3	-2	1	204	106	15	7	332	-295	37









MBR0065 Page 1 of 1 7/21/2017 12:48:10PM